## Wimba Pronto Pilot

Supporting virtual learning communities
eL@B
1 October 2010

Richard Francis Media Workshop

#### SESE 2010-15

Students will be able to use technology to shape their own learning environment and interactions

The University will provide appropriate contemporary technologies which [...] support virtual learning communities

### SESE 2010-15

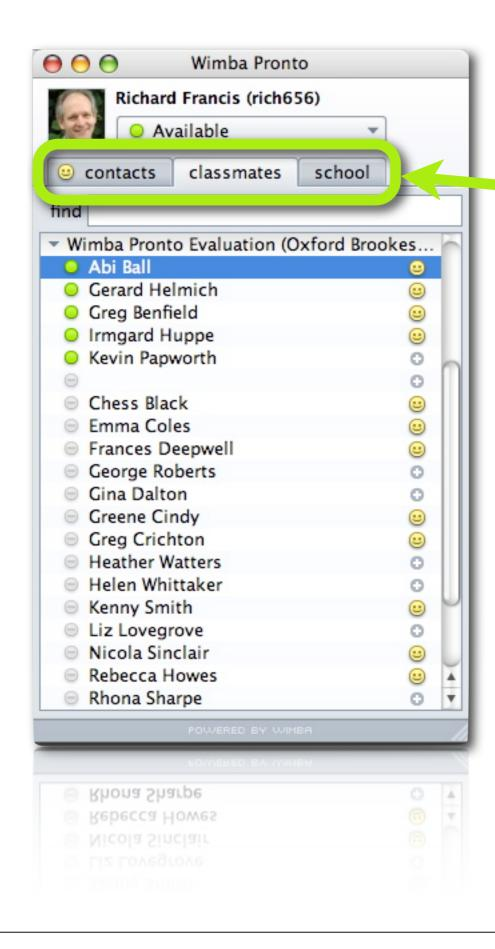
Engaging students in the life of the University

We will provide the digital environments and technologies that enable students to easily create and support their own groups and networks comprising Brookes students and staff and relevant groups and individuals.

12-month unlimited pilot licence covering academic year 2010-11

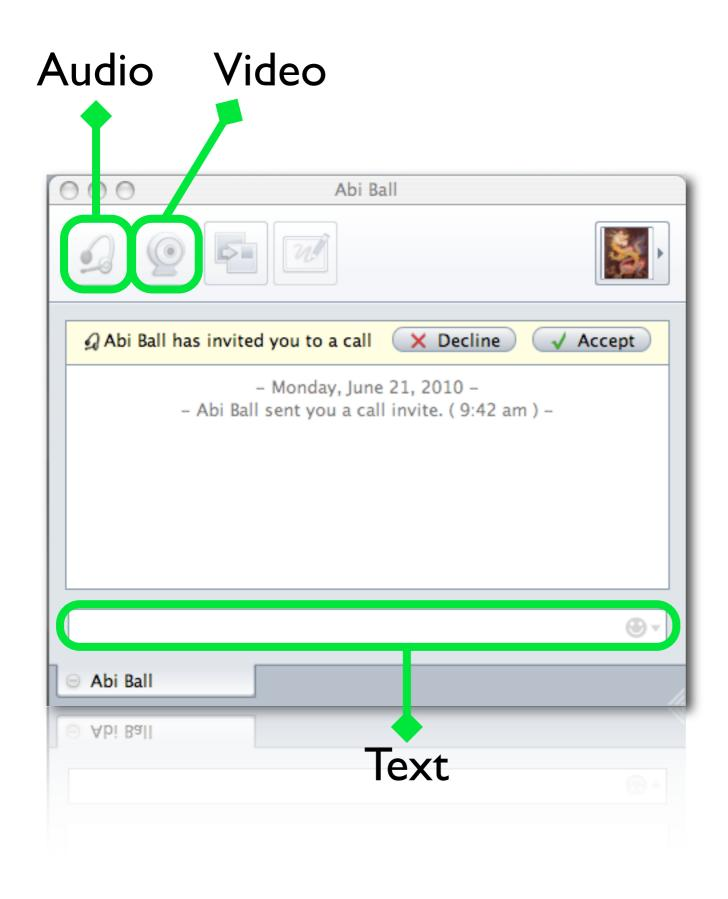
Client application
Download from VLE
Powerlink with VLE, in future other systems, e.g.
PIP, Wiki
Install on as many computers as you want





All your contacts at the click of a button

Tabs for personal contacts and groups, VLE courses and other groups (departments, workgroups, projects...)






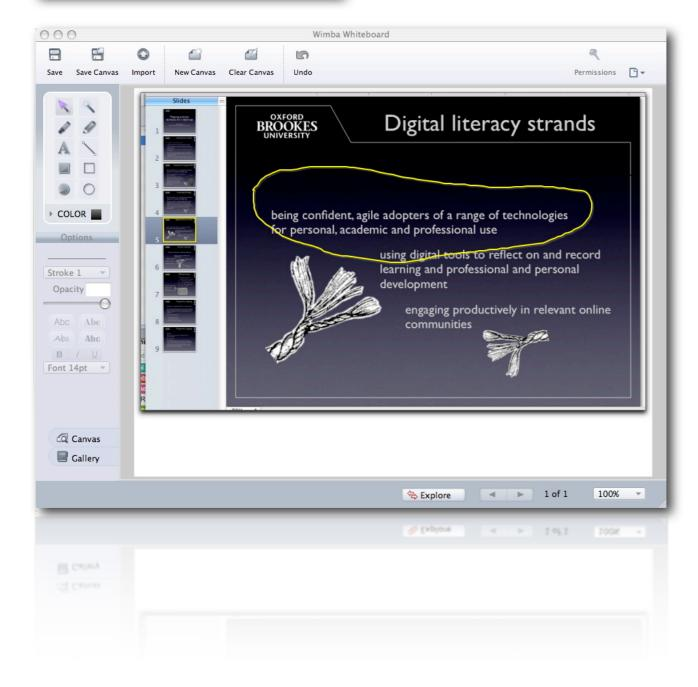
Invite contacts to join in blended media conversations (video/audio/text) individually or in groups



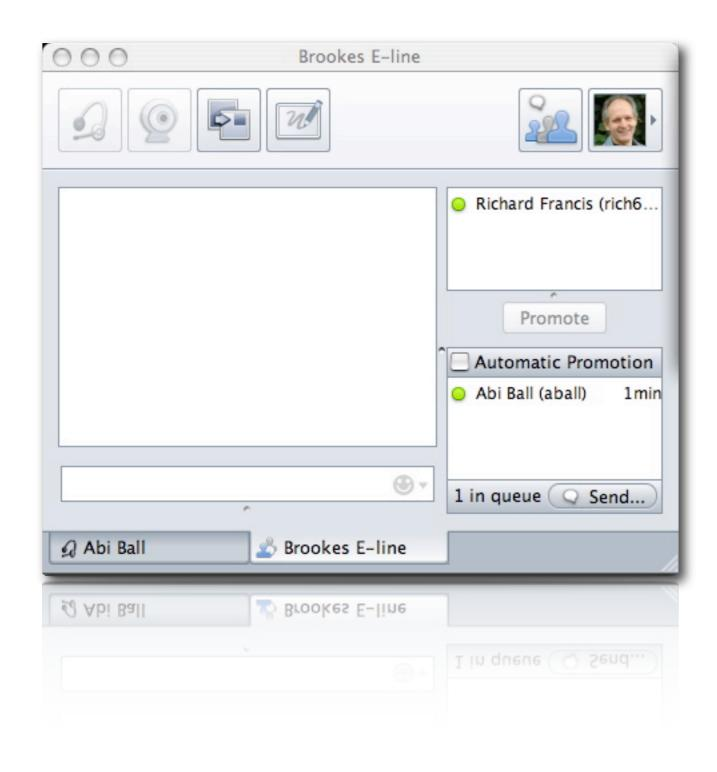


Share your screen and applications with contacts
Share mouse control





Write, draw, display and annotate slides on the whiteboard



Use queued chat sessions to run a virtual helpdesk

## Want to try Pronto?

# Self-register on Wimba Pronto Pilot VLE course



Your Personal Learning Environment



Brookes Virtual is the online learning system which includes the VLE (Virtual Learning Environment) and the Wiki. Access to the VLE and the Wiki is determined by your tyter. Problems logging in to the VLE? See Help or watch the how-to videos.

See details in PIP of Self-Registration courses.

For support contact mediaworkshop@brookes.ac.uk

To get the best from Pronto you'll need a headset with mic and webcam.